


Brilliant Bunting!





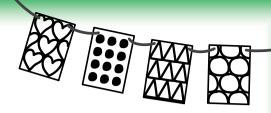




You will need your sketchbook, coloured paper and pens

- 1. Use your coloured paper or some pages of white paper from your sketchbook if you prefer.
- 2. Now take the first piece of paper and cover it in doodles and patterns like on the other side of the postcard.
- 3. When you have finished, take another piece of paper and do different doodles. You can try these designs too:

Hearts Circles Triangles Dots



Now make your designs into bunting!

Cut a hole in the corners of your pieces of paper.

Cut a long piece of string, and thread it in and out of each hole at the top of each paper.

Hang it up, and enjoy your brilliant bunting!





artsdrop.co.uk